Enemy Pie


By Derek Munson

comprehension Questions and Projects for the Book

Created by: Smart Chick Teaching Resources

జ్మీం జ్పీం జ్పీం జ్పీం జ్పీం జ్మీం జ్మీం

జ్మీం జ్మీం



Make a Prediction




Name

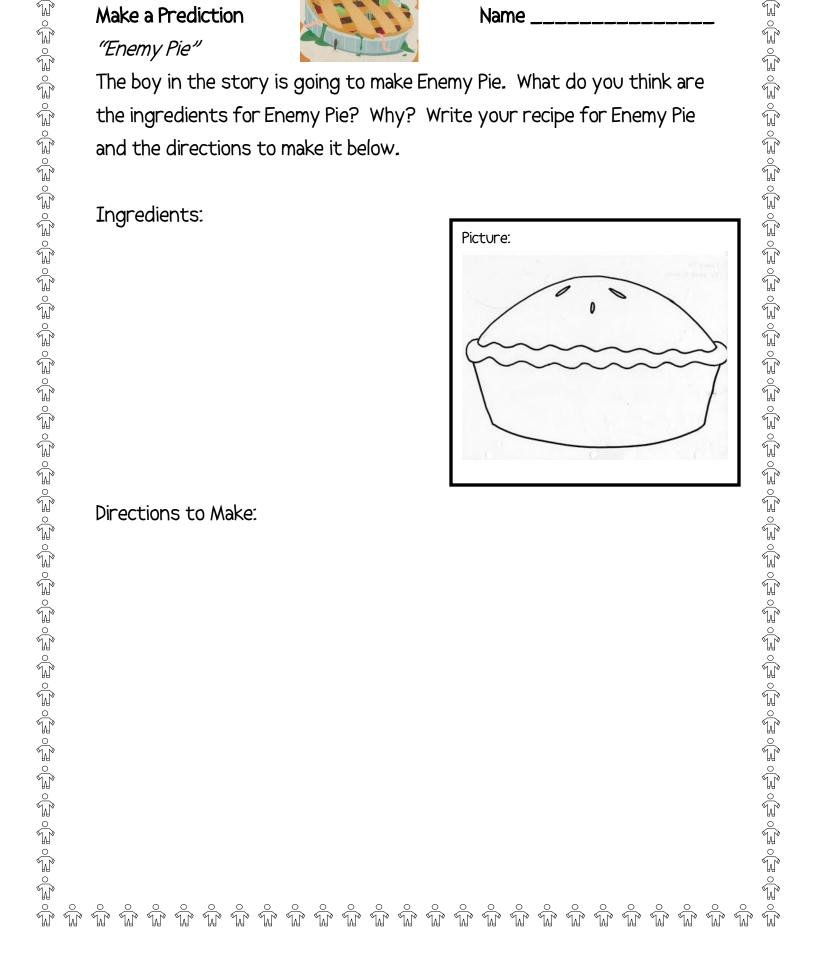
"Enemy Pie"

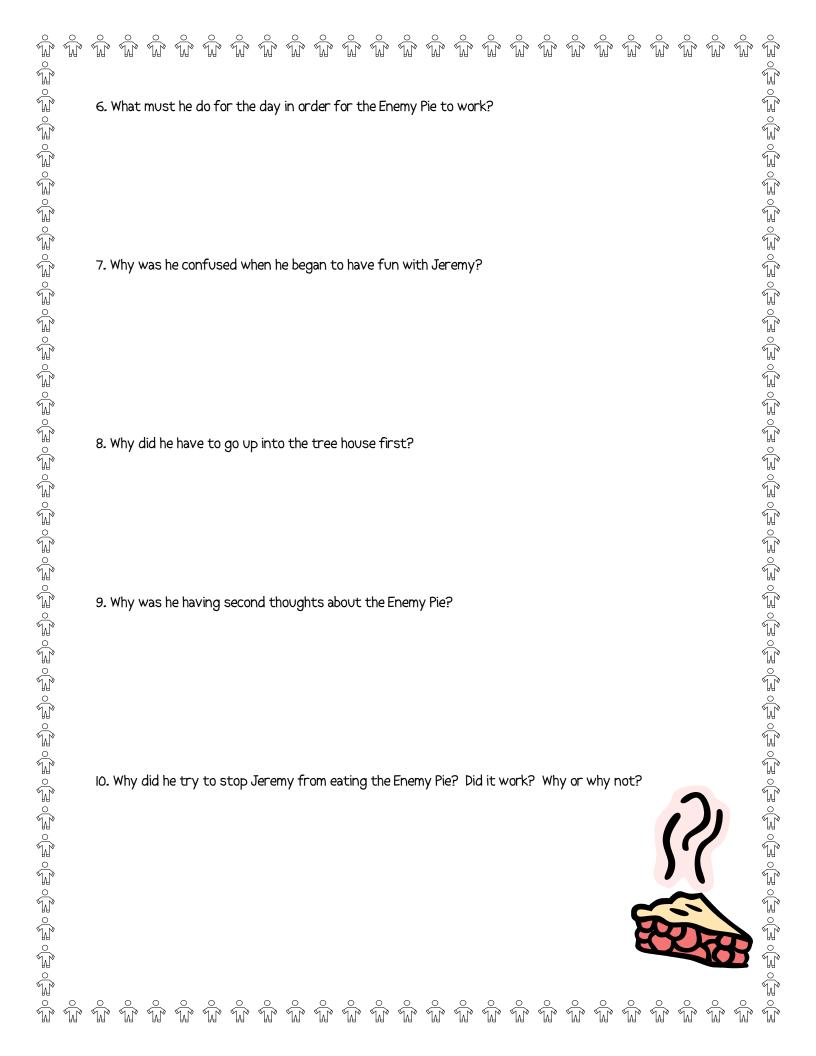
The boy in the story is going to make Enemy Pie. What do you think are the ingredients for Enemy Pie? Why? Write your recipe for Enemy Pie and the directions to make it below.

Ingredients:



Directions to Make:





Projects to Accompany the Book, "Enemy Pie":



జ్మీం జ్మీం జ్మీం జ్మీం జ్మీం జ్మీం జ్మీం జ్మీం జ్మీం జ్పీం జ్పీం

I. Reading Response:

What makes someone a "friend"? What makes someone an "enemy"? Compare and contrast friends and enemies using a Venn Diagram.

- 2. Have you ever been friends with someone who was at one time your "enemy"? What happened to change your mind about the person? Create a Friend Job Application Form. Think about the qualities you want in your friends as you create this job application.
- 3. Write a poem about one of your friends and what they mean to you. Be sure to convey the way you feel about your friend in your poem about them.

4. Reading Response:

Do you think Jeremy was really his enemy? Why or why not? Should we have enemies, in your opinion? Why or why not?


5. Create your own recipe for Enemy Pie at the beginning of the book and a new recipe for Friendship Pie at the end of the story. Include ingredients, a picture and directions for both recipes!

6. Conduct a class survey using the following question: Would Jeremy be your friend or your enemy?

Choices: friend	ny be your friend o	,,,,,,,,,,,,,,,,,,,,,,,,,,,,,,,,,,,,,,,	, .	
			la a	For Chi Post Enerry
Kecora the choi	ces of your classmates	asing tally mar	KS.	mad II
Friend				
Tra crasti				
Enemy				
Create a bar gr	aph to show the resul-	s on a sheet o	f graph pap	er.
Algorita a alicate	anachia of the resolute to	alaul 12 a alus -	10000015151	1100 4010
	UVUDU OF THE VESIMES W	elow. He sure		
Create a circle to fractions, de			the circle	aradh.
	cimals, and percents be		the circle	graph.
			the circle a	grapn.
to fractions, de Conversions	čimāls, and percents be	fore you make		
to fractions, de Conversions	čimāls, and percents be	fore you make		
to fractions, de Conversions	čimāls, and percents be	fore you make		
to fractions, de Conversions	čimāls, and percents be	fore you make		
to fractions, de Conversions	čimāls, and percents be	fore you make		
to fractions, de Conversions	čimāls, and percents be	fore you make		
to fractions, de Conversions	čimāls, and percents be	fore you make		
to fractions, de Conversions	čimāls, and percents be	fore you make		
to fractions, de Conversions	čimāls, and percents be	fore you make		



At the end of the book, the two boys become friends. Write your recipe



జ్మిం జ్పిం జ్పిం జ్పిం జ్పిం జ్పిం జ్పిం జ్పిం జ్విం జ్పిం జ్పిం జ్విం జ్విం జ్విం జ్విం జ్విం జ్విం జ్విం జ్విం జ్విం

Make Paper Pies:

Materials:


- -red bulletin board paper (or other colors)
- light brown construction paper, 12 x 18 sheet
- -dark brown or black paper, 9 x 12 sheet
- stapler
- -glue stick


Directions:

- 1. Cut the brown paper in a circle.
- 2. Cut the red bulletin board paper a little larger than the brown circle.

- 3. Cut strips of brown paper.
- 4. Stuff the "pie" with tissues or paper.
- 5. Staple around the outside.
- 6. Crinkle up some brown paper for the edge of the pie.

Super cute as a border around an Enemy Pie display! Students can also use their creativity to alter the colors, ingredients, etc. You can add worms and other things hanging out of the pie! Enjoy!





What is a Synonym?	Name	
A synonym is a word that mea	ans the same thing as another word	l.
Write some synonyms for the	word, "friend", below.	
What is an Antonym?	Name	
An antonym is a word that me	eans the opposite thing as another	word.
Write some antonyms for the	word, "friend", below.	
		,